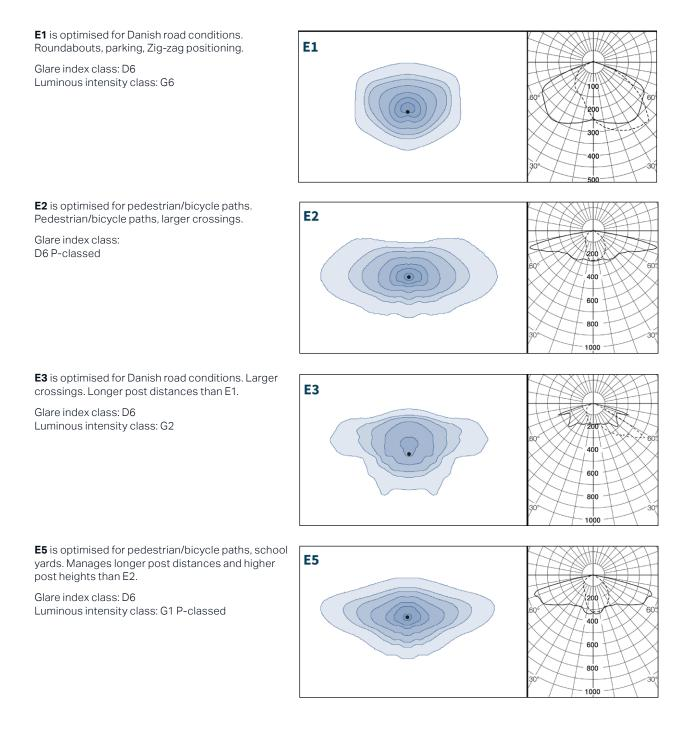


Lenses

For Evolume, and our other street lights, there are a number of lenses to choose from.

- E-lenses have a focus on illuminance.
- L-lenses have a focus on luminance and road conditions.
- F-lens is more of a floodlight lens.





Lenses

E6 is optimised for Danish residential streets with posts < 5 m.

E6

Glare index class: D5 Luminous intensity class: G2

E9 has a omni-symmetrical light distribution. Open areas, squares, pedestrian areas.

Glare index class: D6 Luminous intensity class: G6

requirements for wet roads.

Glare index class: D6 Luminous intensity class: G4

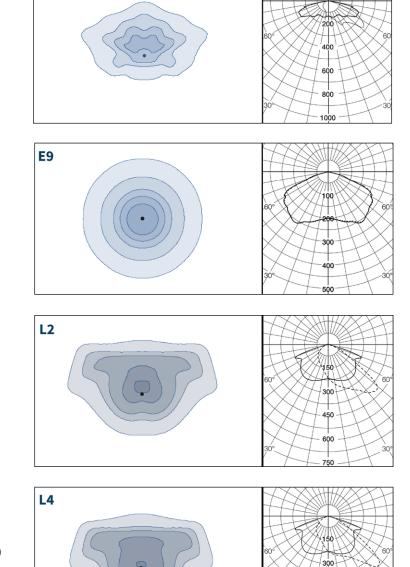
Road lighting class: L7a, L7b

L2 is optimised for Danish road conditions.

Access roads, residential areas. Meets the

L4 is optimised for Swedish road conditions. Urban highways, residential streets.

Glare index class: D6 Luminous intensity class: G6 M-classed (requirements for wet road surfaces)



450



Lenses

L5 is optimised for good uniformity. Urban highways, residential streets. Manages longer post distances than L4.

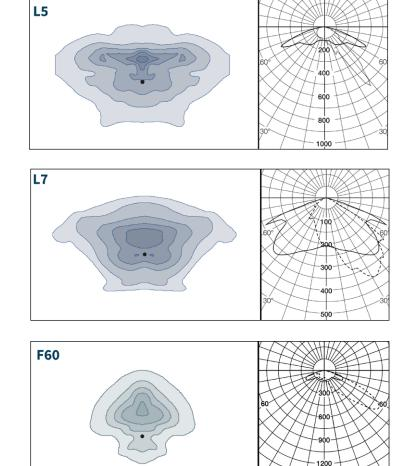
Glare index class: D6 Luminous intensity class: G3 M-classed (requirements for wet road surfaces)

L7 is optimised for Norwegian road conditions. Urban highways, residential streets.

Glare index class: D6 Luminous intensity class: G3 M-classed (requirements for wet road surfaces)

F60 is a floodlight lens with 60° forward light distribution. Parking, loading areas, recreational sport fields, roundabouts.

Glare index class: D6 Luminous intensity class: G1



1500